

Daily Derivatives & Market Report

	CONTENTS
Page No.	Particulars
2	Market Summary
3	Nifty Futures – Derivatives Snap
4	Bank Nifty Futures – Derivatives Snap
5	Activity in Nifty Options
6	What do Nifty Technical suggest
7	Derivative Analysis
8	Disclaimer

Index Trend Analysis

Pivot(Daily)	Close	S2	S1	Pivot	R1	R2	Daily	Weekly	Monthly
Nifty	11029	10872	10951	11014	11093	11157	Neutral	Neutral	Buy
Sensex	37312	36789	37050	37262	37523	37735	Neutral	Neutral	Buy
Nifty Futures	11012	10852	10932	11016	11096	11180	Neutral	Neutral	Buy
Bank Nifty	28019	27571	27795	27951	28175	28331	Sell	Neutral	Buy
CNX IT	15466	15208	15337	15428	15557	15648	Sell	Buy	Buy
CNX Midcap	15766	15497	15631	15710	15844	15923	Neutral	Sell	Neutral
CNX Small Cap	5449	5393	5421	5438	5466	5483	Neutral	Sell	Sell



Market Summary

Domestic Indices	Close	Points	% Chg
SENSEX	37311.5	353.4	1.0
NIFTY	11029.4	103.6	1.0
MIDCAP	13477.1	114.2	0.9
SMLCAP	12570.2	50.7	0.4
BSEFMC	10937.0	65.8	0.6
AUTO	15568.4	130.4	0.8
POWER	1885.8	12.1	0.7
REALTY	2036.8	9.0	0.5
BSE IT	15604.3	101.5	0.7
BANKEX	31652.1	313.5	1.0
OILGAS	13148.9	141.2	1.1
METAL	8981.1	234.7	2.7

Currency Futures	Close	Pre. Pts	% Chg
28-Aug-19 EUR-INR	79.81	80.18	-0.46
28-Aug-19 USD-INR	71.39	71.43	-0.06
28-Aug-19 GBP-INR	86.26	86.36	-0.12
28-Aug-19 JPY-INR	67.30	67.93	-0.93

Advance/ Decline	Adv	Dec	Un Ch.
NSE	986	813	112
BSE	1320	1150	145

FII/DII Capital Mkt*	Buy	Sell	Net
FII	6860	5245	1615
DII	4386	2766	1620

*NOTE: - FII AND DII data figure is provisional

Market Commentary

After yesterday's heavy sell-off, Indian bourses rebounded on Wednesday to end on higher note. Key indices made a positive start of the day, as India's retail inflation based on Consumer Price Index (CPI) eased to 3.15% in the month of July 2019, on the back of softening fuel and light prices, even as inflation in the overall food basket moved up. CPI was 3.18% in June 2019, while it stood at 4.17% in July 2018. Adding some comfort, Reserve Bank of India (RBI) said that bank credit to registered NBFCs (other than MFIs) for on-lending to agriculture, micro and small enterprises (MSEs) and housing sector up to prescribed limits will be classified as priority sector lending, in a bid to boost credit to the needy segment of borrowers.

Markets gained traction in noon deals, after India's Wholesale price index (WPI) inflation also fell to a multi-year low of 1.08% in the month of July, on account of cheaper fuel and food items. According to the latest data released by the government, WPI slowed down to 1.08% (provisional) in July, 2019 as compared to 2.02% (provisional) for the previous month and 5.27% during the corresponding month of the previous year. Build up inflation rate in the financial year so far was 1.08% compared to a build up rate of 3.1% in the corresponding period of the previous year. Traders were optimistic, as the commerce ministry laid out an online system for claiming benefits under Transport and Marketing Assistance (TMA) scheme, aimed at promoting exports of agri goods.

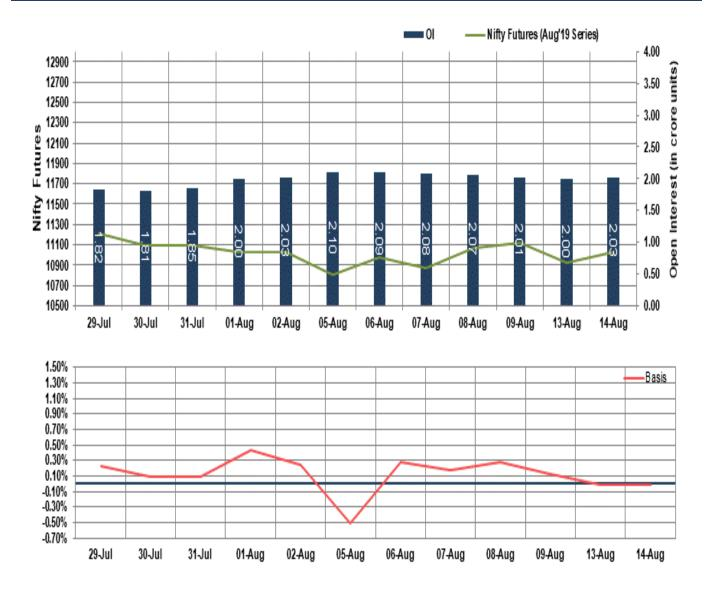
Market Turnover & FII Derivative Data

Market TO	Current	Previous	Net%
BSE CASH	5787	2364	145
NSE CASH	33437	37388	(11)
NSE FO	2454436	1364010	80

FII Derivatives	Buy	Sell	Net
Ind. Futures	5236.73	4322.54	914
Ind. Options	435110	431198	3912
Stk. Futures	13752	13554	198
Stk. Options	5967.65	6027.10	(59)

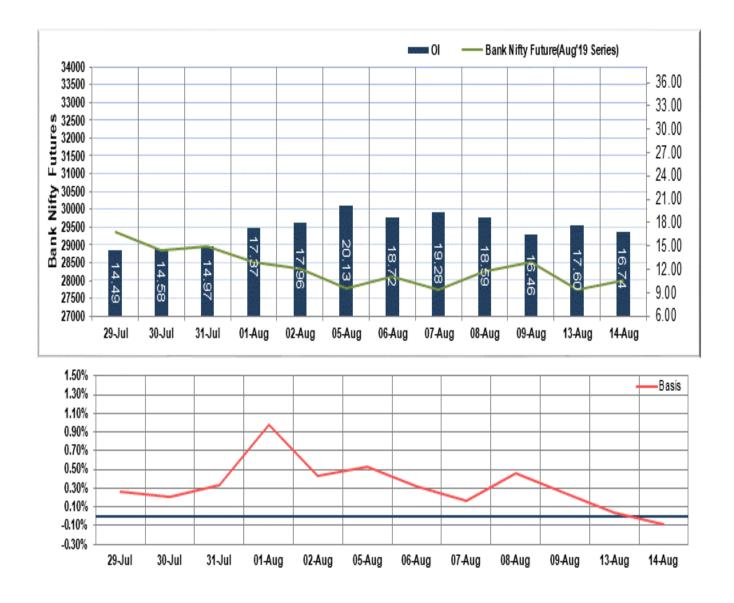


Nifty Futures



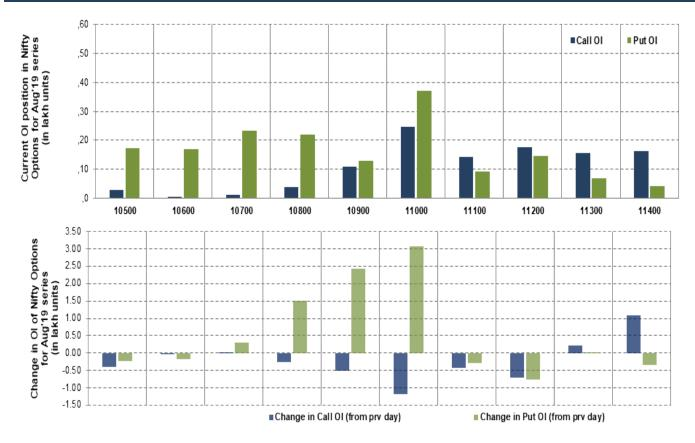


Bank Nifty Futures





Nifty Options

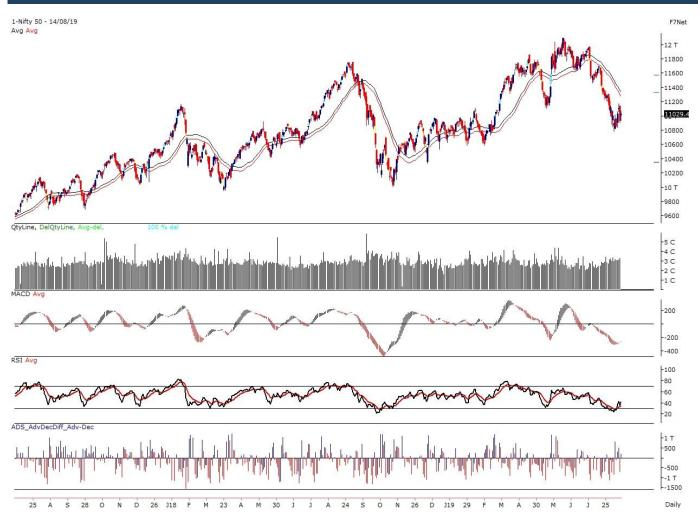


Note – Change in OI of Nifty Options refers to change from previous trading day Source-NSE, SIHL Derivatives Research (Institutional Equities)

- → Among Nifty calls 11,000 SP from the Aug month expiry was the most active call with a reduction of 0.12 million in open interest.
- → Among Nifty puts, 11,000 SP from the Aug month expiry was the most active put with an addition of 0.31 million open interests.
- → The maximum OI outstanding for Calls was at 11,000 SP (2.45mn) and that for Puts was at 11,000 SP (4.00mn)



Nifty Technical & Indices Levels



Nifty Cash prices have settled at 11029.40 up by 0.95 percent from the previous close. On the upper side it has resistance of 11100 and 11150 levels, while lower side it has support of 10950 and 10900 levels. Intraday traders should be cautious and take position accordingly.



Fresh Longs ↑ Open Interest ↑ Pr						
Scrip	Prev. OI	Cur. Ol	% Chg. Ol	LTP	Price % Chg	
APOLLOHOSP	10,05,000	12,17,500	21.14	1369.95	3.73	
RELINFRA	1,09,48,000	1,32,56,000	21.08	48.05	10.21	
MANAPPURAM	1,07,16,000	1,28,64,000	20.04	121.60	5.28	
INDIGO	27,85,200	33,16,200	19.07	1592.00	5.88	
Short-Covering + Open Interest	Price					
Scrip	Prev. OI	Cur. OI	% Chg. Ol	LTP	Price % Chg	
NBCC	4,14,46,000	4,05,19,500	-2.24	34.85	1.46	
TATASTEEL	3,52,79,310	3,44,29,450	-2.41	363.30	3.92	
DHFL	1,98,28,000	1,93,44,000	-2.44	40.45	7.15	
RAYMOND	20,80,800	20,25,600	-2.65	626.45	1.82	
Fresh Shorts ↑ Open Interest ↓ P	Fresh Shorts ↑ Open Interest ↓ Price					
Scrip	Prev. OI	Cur. Ol	% Chg. Ol	LTP	Price % Chg	
GLENMARK	47,75,000	54,34,000	13.80	381.75	-8.33	
IBULHSGFIN	1,87,33,600	2,12,84,800	13.62	530.00	-0.91	
NIITTECH	10,63,500	11,95,500	12.41	1278.00	-0.16	
NATIONALUM	2,65,60,000	2,89,60,000	9.04	41.50	-2.92	
Long Unwinding + Open Interest	↓Price					
Scrip	Prev. OI	Cur. Ol	% Chg. Ol	LTP	Price % Chg	
TATAMTRDVR	3,16,44,000	3,16,08,000	-0.11	57.35	-0.69	
TITAN	1,38,63,000	1,44,42,000	4.18	789.95	1.42	
CHENNPETRO	10,89,000	9,06,000	-16.80	253.55	-8.61	
-	-	-	-	-	-	



Disclaimer:

The Information provided by SMS or in newsletter or in any document has been prepared by Shah Investor's Home Ltd (SIHL). The Information provided by SMS or in newsletter does not constitute an offer or solicitation for the purchase or sale of any financial instrument or as an official confirmation of any transaction. The information contained herein is from publicly available data or other sources believed to be reliable, but we do not represent that it is accurate or complete and it should not be relied on as such. SIHL or any of its affiliates/ group companies shall not be in any way responsible for any loss or damage that may arise to any person from any inadvertent error in the information contained in this report or SMS. This Information provided by SMS, reports or in newsletter is provided for assistance only and is not intended to be and must not alone be taken as the basis for an investment decision. The user assumes the entire risk of any use made of this information. Each recipient of this Information of an investment in the securities of companies referred to in this information provided by SMS, report or in newsletter should make such investigation as it deems necessary to arrive at an independent evaluation of an investment in the securities of companies referred to in this information provided by SMS, report or in newsletter is more the merits and risks of such investment. The investment discussed or views expressed may not be suitable for all investors. This information is strictly confidential and is being furnished to you solely for your information.

The information should not be reproduced or redistributed or passed on directly or indirectly in any form to any other person or published, copied, in whole or in part, for any purpose. The information provided by report or SMS is not directed or intended for distribution to, or use by, any person or entity who is a citizen or resident of or located in any locality, state, country or other jurisdiction, where such distribution, publication, availability or use would be contrary to law, regulation or which would subject SIHL and affiliates/ group companies to any registration or licensing requirements within such jurisdiction. The distribution provided by SMS or in newsletter in certain jurisdictions may be restricted by law, and persons in whose possession this Information provided by SMS, report or in newsletter is as of the date of the issue date of report or the date on which SMS provided and there can be no assurance that future results or events will be consistent with this information. This information is subject to change without any prior notice. SIHL reserves the right to make modifications and alterations to this statement as may be required from time to time. However, SIHL is under no obligation to update or keep the information current.

Nevertheless, SIHL is committed to providing independent and transparent recommendation to its client and would be happy to provide any information in response to specific client queries. Neither SIHL nor any of its affiliates, group companies, directors, employees, agents or representatives shall be liable for any damages whether direct, indirect, special or consequential including lost revenue or lost profits that may arise from or in connection with the use of the information. Past performance is not necessarily a guide to future performance. The disclosures of interest statements incorporated in the Information provided by SMS, report or in newsletter are provided solely to enhance the transparency and should not be treated as endorsement of the views expressed in the report. The analyst for this report certifies that all of the views expressed in this report accurately reflect his or her personal views about the subject company or companies and its or their securities, and no part of his or her compensation was, is or will be, directly or indirectly related to specific recommendations or views expressed in this report.

About Us:

Shah Investor's Home Ltd (SIHL) is an ISO 9001:2008 Certified financial Services Company established in 1994 at Ahmadabad, Gujarat. Customer satisfaction is guaranteed through our diversified product portfolio, professional management and customer first attitude. SIHL was the first broking house in Gujarat with membership in National Securities Depository Ltd (NSDL) and was the first broking name providing services in NSE F&O in Ahmedabad. Today, SIHL ranks among the top most players in Gujarat in retail stock broking area with 45 branches, 350 franchisee across India and providing service to more than 1,25,000 clients.